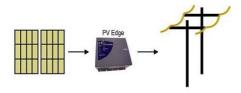
PV EDGE

PV Edge - Grid Connected Inverter

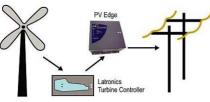


Prices as of 1st March 2007

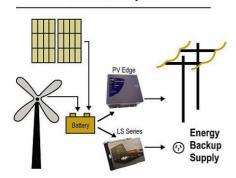
Model No.	Power Input	RRP inc GST
PVE 1200	1200W	\$2079
PVE 2500	2500W	\$2992
OPTIONS Code	Description	RRP
G	Conformal Coating	\$ 110



Solar Modules Only



Wind Generator System



Multiple Renewable Energy Sources, with Emergency Backup Supply

Features

- · Digital kWhr Meter included
- DC Circuit Breakers included
- Can operate connected to Batteries.
- Suitable for use with Solar Modules, Wind Generators, Micro Hydro and other Renewable Sources.
- Can operate Battery-less for Wind & Hydro
- Designed and Manufactured in Australia
- 3 year Warranty
- Maximum Power Point Tracking
- High Efficiency Toroidal Transformer
- Galvanically Isolated

Specifications

Max DC Input PVE1200 – 1200W

PVE2500 - 2500W

DC Input Voltage PVE1200 48V (54VDC -100VDC)

PVE2500 96V (108VDC - 200VDC)

AC Voltage Range 205Vac – 265Vac

AC Frequency 50/60Hz +/- 1Hz

Operating Temperature -10°C to +50°C

Cooling Thermostatically Controlled Fan

Peak Efficiency 93%

Standards AS3100, EN55014 & C-Tick

Indicators Output Power in 25% increments

Solar Input Grid Fault Overload

Digital Kwh Meter

Dimensions PVE1200 *330 X 296 X 150mm*

PVE2500 *370 X 386 X 180mm*

LATRONIC SUNPOWER PTY LTD

TEL 61 7 5491 6988 FAX 61 7 5491 6792 EMAIL sales@latronics.com WEB <u>www.latronics.com</u>

